

# The President's Budget Request FY 2013

The Story of \$3.67 Trillion:
The Numbers, the Impact,
and the Stories



### 5 Steps to the Federal Budget

 Every February the President submits to Congress a budget request for the upcoming fiscal year



 Congress carries out a series of evaluations to pass a budget resolution

February



**Early Spring** 





### 5 Steps to the Federal Budget

 Congressional subcommittees "markup" Appropriation bills



 The House and Senate vote on Appropriation bills and reconcile differences



 The President signs the bill passed by Congress, and the budget is enacted

Late Spring



Early Fall



September 30th



www.nationalpriorites.org



#### What Does This Really Mean?

(Based on FY2013 Request)

12 Appropriators:
House and
Senate

Agriculture

Commerce, Justice, & Science

Defense

Energy & Water

**Financial Services** 

**Homeland Security** 

Interior & Environment

Legislative Branch

Labor, HHS, & Education HHS = \$921.6B

Military Construction & Veterans' Affairs

State & Foreign Operations

Transportation,
Housing, & Urban
Development



Head Start = \$8.1B 1% Reduction NV = \$30.2M LIHEAP = \$2.8B 20% Reduction WI = \$85.3M TANF = \$16.7B 2% Reduction CA = \$3.5B

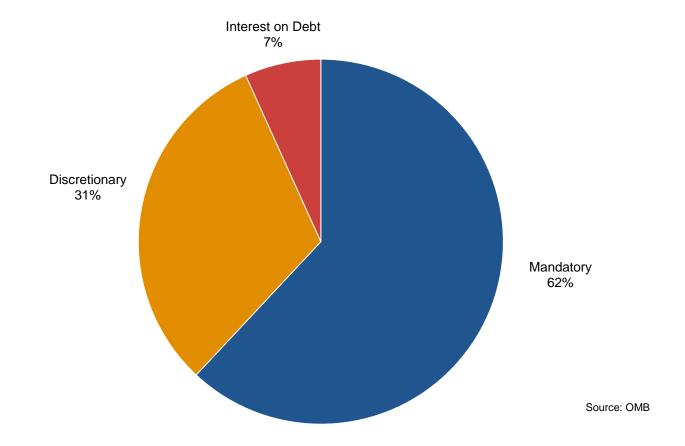


### Highlights of the FY2013 Request

- Reduces the deficit by 32% from FY2012
- Includes \$350 billion for job creation and worker training
- Allows the Bush tax cuts to expire for individuals making more than \$200,000 and families making more than \$250,000
- Pentagon base budget down 2.6% from FY2012
- Non-defense discretionary down 5% from FY2012
- Total spending declines 3.7% after inflation



## FY2013 Mandatory & Discretionary Spending and Debt Interest

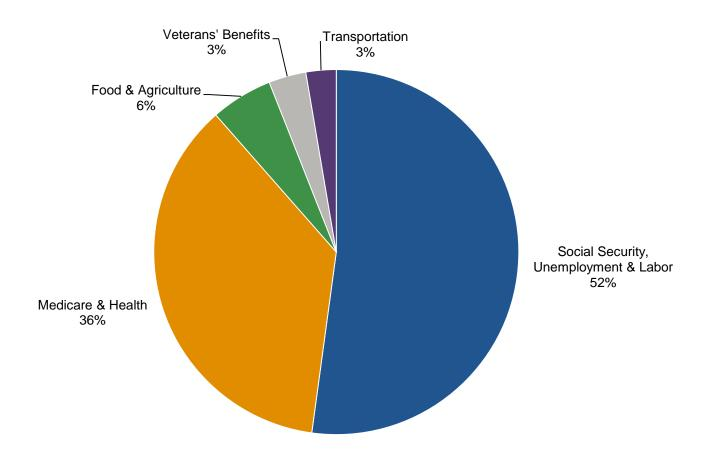


Total Proposed FY2013 Spending: \$3.67 Trillion 3.7 Percent "Real" Decline from FY2012





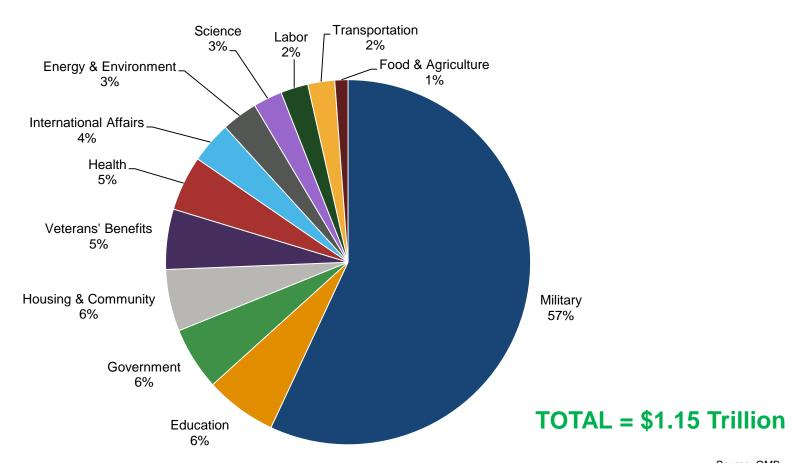
# President's Proposed FY2013 Mandatory Spending



**TOTAL** = \$2.27 Trillion



# President's Proposed FY2013 Discretionary Spending

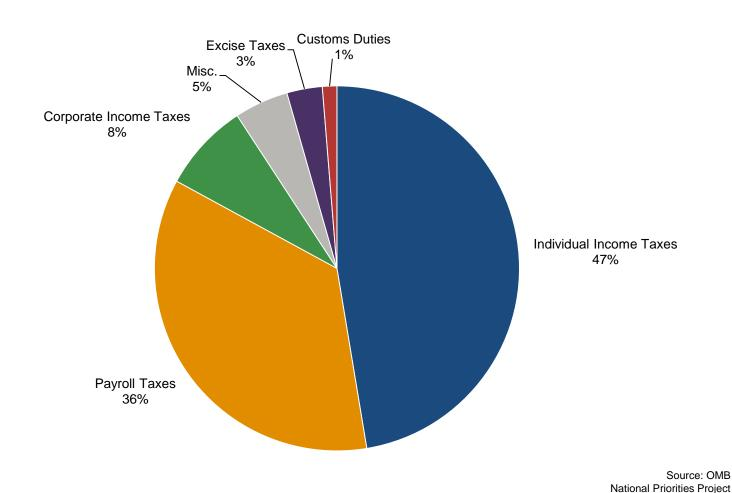






## Projected FY2013 Revenue Sources

Bringing the Federal Budget Home



www.nationalpriorites.org

(cc) BY-NC



## The Impact

#### Where federal funds land in our communities

| <u>Where</u>               | Federal Program                                                                                                                            |
|----------------------------|--------------------------------------------------------------------------------------------------------------------------------------------|
| Schools                    | Head Start, Title I                                                                                                                        |
| City Hall                  | Infrastructure (water, transit, roads, bridges)                                                                                            |
| Housing Authority          | Housing assistance                                                                                                                         |
| Community/<br>Anti-poverty | Early childhood, economic development, social services bock grant, weatherization, fuel assistance, youth programs, food & hunger programs |
| State Agencies             | Medicare, Medicaid, TANF, SNAP, jobs programs                                                                                              |
| <b>Employment Agencies</b> | Unemployment benefits, job training, jobs                                                                                                  |
| Colleges                   | Pell grants, student loans, grants to schools                                                                                              |

www.nationalpriorites.org



## The Impact

#### Winners and Losers

| Funding Increase                       | Funding Cut                                        |
|----------------------------------------|----------------------------------------------------|
| Federal Work Study                     | Title I College & Career Ready Students            |
| Highway Planning & Construction Grants | Low Income Energy Assistance Program (LIHEAP)      |
| Section 8 Housing Choice Vouchers      | Community Development Block Grants (CDBG)          |
| Medicaid Grants to States              | Temporary Assistance for Needy Families (TANF)     |
| School-Based Nutrition Programs        | Clean Water & Drinking Water State Revolving Funds |

www.nationalpriorites.org



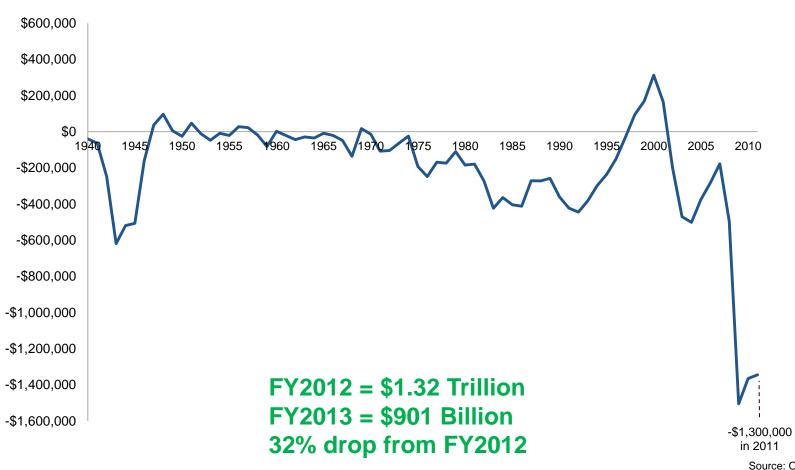
#### **Budget Control Act of 2011**

- Calls for \$2.4 trillion in deficit reduction over 10 years
- \$917 billion immediately in savings through discretionary spending caps in 2012/2013 and then cuts – security vs. non-security
- An additional \$1.2 trillion in deficit reduction over 10 years based on the recommendation of a "Super Committee" of 12 House members and Senators
- If the committee recommends and Congress enacts any amount less than \$1.2 trillion = sequestration
- Sequestration = "50/50" cuts defense vs. nondefense



(Deficits and Surpluses in Millions of FY2013 Dollars)

#### Deficits Drive Decisions...



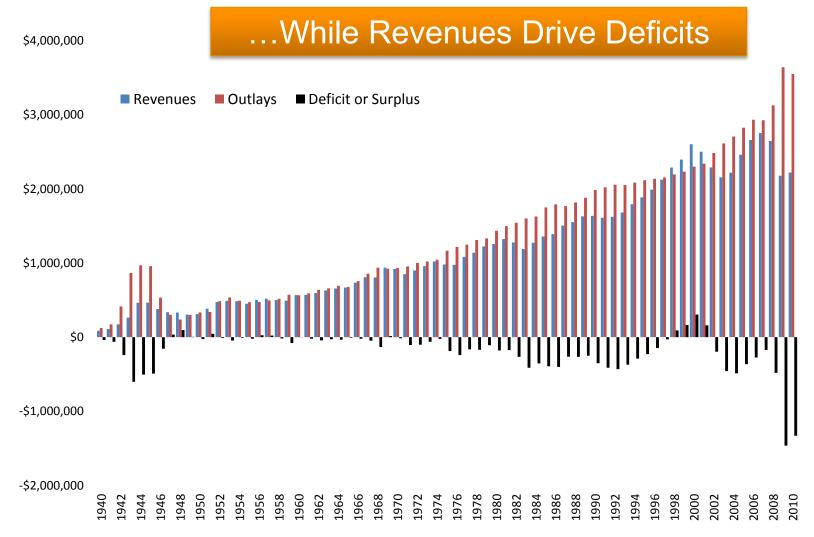
www.nationalpriorites.org





## The Budget's Story #1 (cont'd)

(Revenues, Outlays, Deficits & Surpluses in \$Millions FY2012)

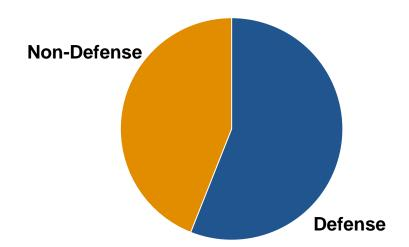




#### The New Discretionary Paradigm

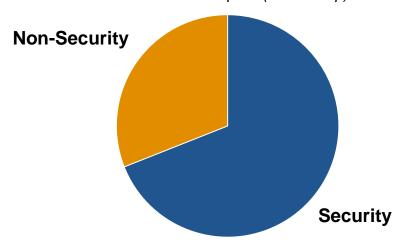
#### "Defense vs. Non-Defense"

Defense, DoE Weapons & Cleanup



#### "Security vs. Non-Security"

Defense, Homeland Security, Veterans, Int'l Affairs, DoE Nuclear Weapons (not cleanup)



Source: FY 2013 President's Budget National Priorities Project





#### No Accounting for Sequestration

- Sequestration cuts only, all from discretionary budget
- Total discretionary \$1.15 trillion in FY2013
- \$110 billion in cuts annually (+/-)
- This comes on top of current budget projections



#### Defense Spending Going Down...Sort of

#### **DEFENSE** (\$647.4 Billion)

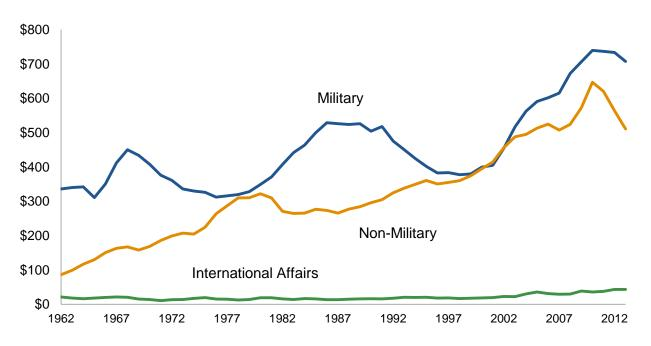
- \$525.4 billion for Pentagon's "base" budget (+\$6.3 billion mandatory) 2.6 percent drop
- \$88.5 billion for wars (OCO), \$115 billion in FY2012 (Pentagon only)
- Nuclear weapons (\$19.4 billion) & misc. (\$7.7 billion)

"Cuts" Pentagon \$256B over five years, \$487B over nine years



### The Budget's Story #4 (cont'd)

Military and Non-Military Discretionary Spending (In Billions of FY2013 Dollars)



Source: Budget of the United States Government, Fiscal Year 2013 National Priorities Project

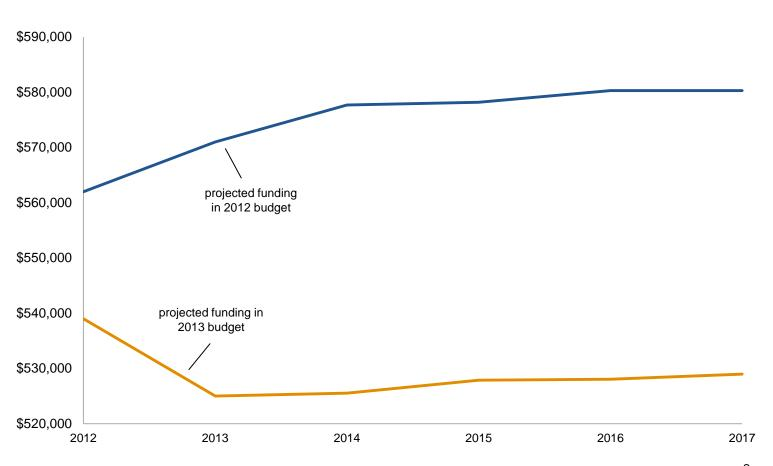




#### The Budget's Story #4 (cont'd)

Comparison of DoD Funding Projections in the FY2012 & FY2013 Requests (In Millions of FY2013 Dollars)









# How can NPP help you to become more engaged in the budget process?

#### www.nationalpriorities.org



Resources

Blogs

Social Media



Build a Better Budget, NPP database, tax chart

Federal Budget 101 in detail, more webinars, *People's Guide* 

Blog updates on the federal budget and government programs









#### For More Information

Christopher Hellman Senior Research Analyst chellman@nationalpriorities.org



National Priorities Project 243 King Street, Suite 109 Northampton, MA 01060 (413) 584-9556

### www.nationalpriorities.org